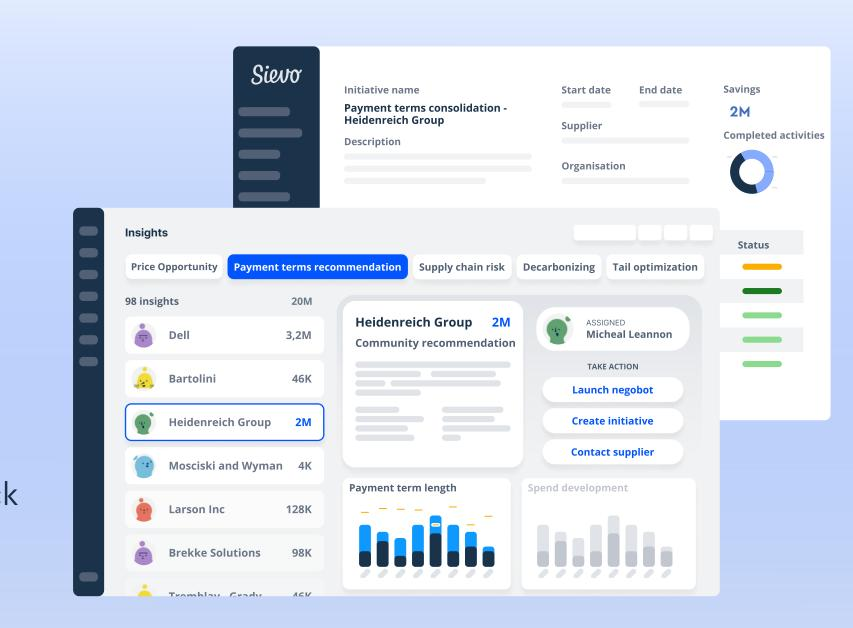
Actionable procurement analytics built on data you can trust

Gain comprehensive visibility to your

spend, categories and suppliers to unlock new savings, reduce spend and carbon emissions, ensure supply continuity and achieve bottom-line impact.



Trusted by











Building your own analytics solution costs you more than you think

You waste 15-55 mil. on every











You make critical business

decisions too slowly, relying

on poor-quality data

500 mil. of spend every year because of missed opportunities

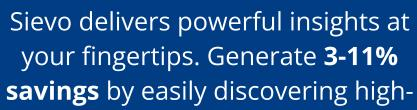
opportunities due to lack of procurement visibility

You cannot make informed

decisions and capitalize on



coverage at the deepest granularity feasible. Ensuring endto-end data accountability and providing actionable insights you can trust, Sievo helps you focus on strategic initiatives.



value opportunities, from cost reductions and optimizing cost-toemission ratios to working capital improvements and managing tail spend.



enables you to assess performance, improve, and benchmark against market standards, ensuring a more transparent, efficient, and resilient procurement process.

368

Spend by Supplier

Supplier count development

Non diverse

▲ 62,98

Close the data-to-action gap with Sievo

Don't just analyze your data, act on it. Benefit from advanced insights and best

practice analytics to improve the user adoption and gain true 360° view of your

procurement data to maintain an efficient and sustainable supply chain.

Make fast decisions based on reliable data Sievo Spend PO coverage Supplier count Payment terms

Spend

Category

Sourcing Geo

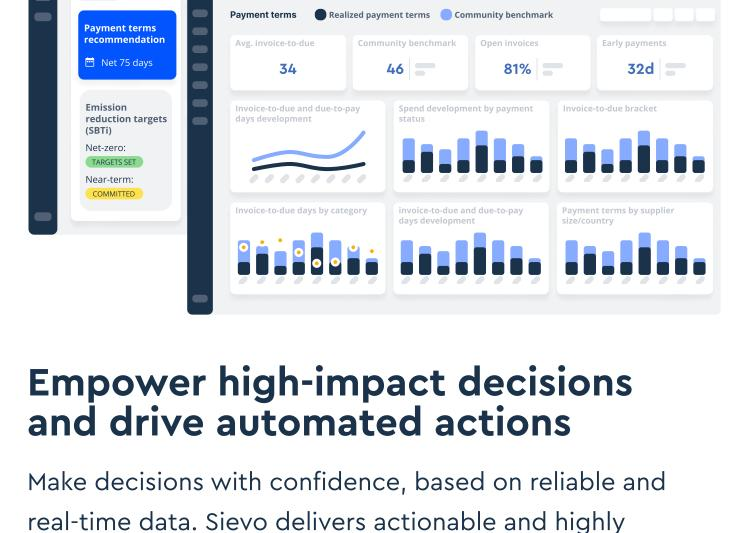
Diversity

complex procurement landscapes. With the industry's highest AI-powered classification guarantee for accuracy,

Sievo integrates with any ERP, data source, and

procurement system, ideal for large companies with

coverage, and deepest granularity feasible, Sievo ensures end-to-end data accountability. Sievo manages data extraction, classification, harmonization, enrichment, and cleansing, delivering actionable insights, while you maintain control with our reclassification, reparenting and approval features. Gain credibility with stakeholders by making informed decisions based on reliable procurement analytics, rather than debating the data quality. Supplier 360 Spend (EUR) 6 5,2M 81% 32d



relevant third-party and Sievo Community Data processing spend data equivalent to over 2% of global GDP annually—provides a 360° view of your supply chain. By combining your own data with any third-party

Harness the power of the largest

Sievo's proven capability to enrich internal data with

database in procurement analytics

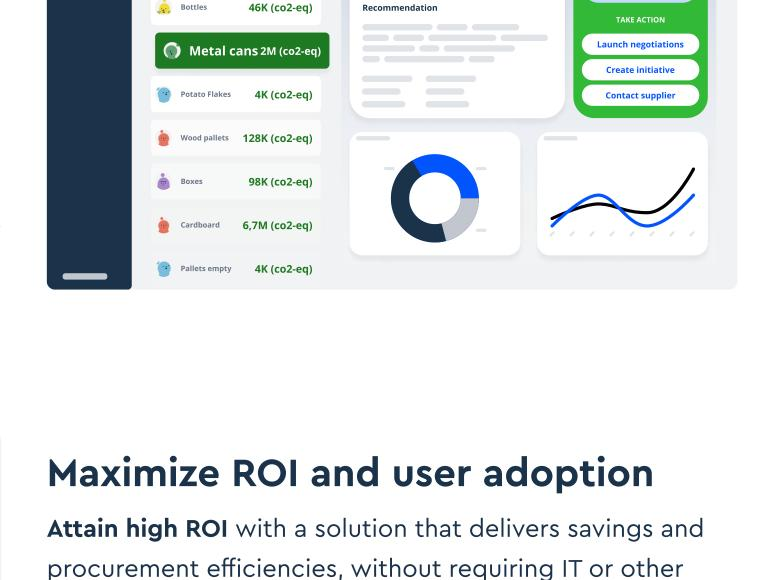
▲ 5,3B

overview

Spend by Category

Spend by organisation

data sources and Sievo Community Data, you can select the most suitable suppliers, negotiate better terms, reduce carbon emissions, mitigate risks, ensure a diverse and continuous supply, and much more. Sievo **Insights** 20M (co2-eq) **Insight details Metal cans** 2M (co2-eq) Micheal Leanno



resources in continuous use. Ensure high user adoption

of your solution to achieve your savings goals, supported

learning center including certifications. With Sievo's user

friendly interface, get started quickly and easily with

high-quality analytics while maintaining a future-proof

entire data landscape. Sievo closes the data-to-action gap

personalized insights, automating time-consuming

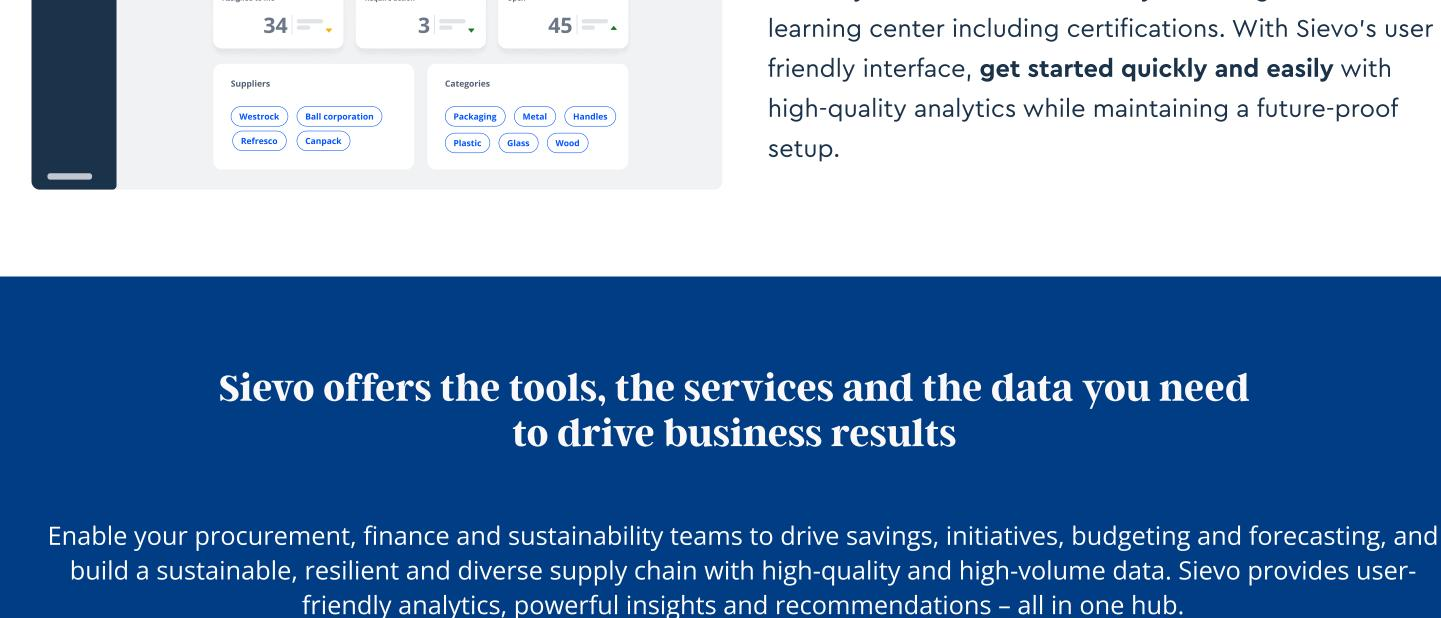
analysis while digging deep under the surface across the

by enabling users to make decisions quicker and drive more impactful action, with AI-powered automations for supplier emails and savings-capture automations. Drive savings and emission reduction forward with initiatives or unlock other unexplored high-value opportunities like working capital improvements and tail spend. Sievo My scope Opportunities 35M Active Actual savings

4,6M =

14M = .

35M = __



Power BI

ORACLE

SAP Fieldglass

Microsoft Dynamics

*******coupa

Azure

ivalua

setup.

with adjustable self-service analytics and guided

Enrich & Harmonize

indices and more!

2%+ global GDP spend equivalent

Payment term recommendations,

new supplier discovery, price

11BN+ rows of transactions

Community

Sievo holds end-to-end data responsibility of your data

RAPID**RATINGS®** 9.5M+ material codes 🔯 exiobase SIRION

supplier to

ec@invent

connections

Unlimited third-party source

dun & bradstreet

ecovadis



2%+ Global GDP 100+ mil. ERP Suppliers spend data equivalent collected and enriched processed annually by Sievo Al

Globally streamlined real-time savings and sustainability initiatives

ability to react quickly by having access to data and being able to visualize data - and not having to rely on manual accumulation of info or spreadsheets that are a million miles long.

Having visibility on our spend really helped us to

formulate plans either to mitigate risks or create

opportunities and leverage our strength, with the

Largest R&D Budget

in Procurement Analytics with

an Al-dedicated team

Darren McGrath Global Chief Procurement Officer

at WernerCo

#1 Procurement Technology Awarded by SpendMatters

SCORE

2024

relationship with Sievo

I can't believe how inefficient we would be if we

had not implemented Sievo as a procurement

of truth a few years back. I get around 20

questions from our leadership about spend

analytics solution and, hereby, as a single point

figures, now it takes me like 15 seconds to find

scale of -100 to 100

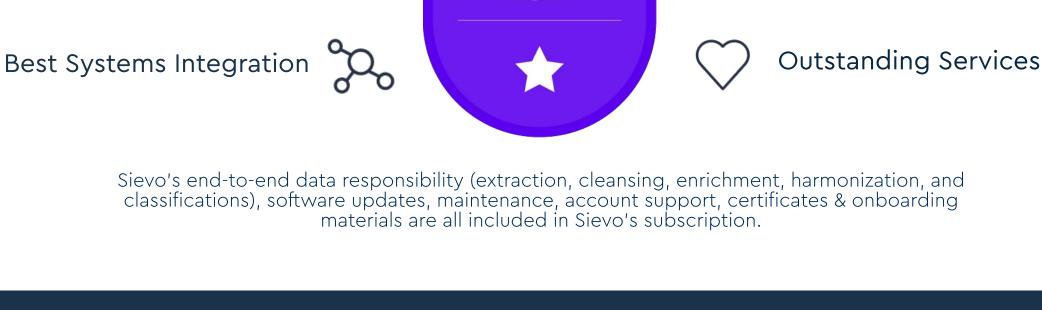
Spend Matters* TOP TECH Best-in-class Spend Analytics

Head of Procurement Steering & Analytics

the information.

Stephan Schulte

at Deutsche Telekom



classifications), software updates, maintenance, account support, certificates & onboarding

Procurement excellence for large enterprises

Sievo

Trusted by globally recognized brands, awarded as a technology leader by top analysts.

BOOK DEMO

Low TCO

SOILEG 2700 **CERTIFIED BY** KPMG IT Certification Ltd





sievo.com

Unlock Data-driven Procurement Excellence weekly or **Extract & Cleanse** API, Web Sievo can extract from all systems Uploads etc. **1060+** data sources connected **Integrate & Connect 2700+** active integrations

> Up-to-date visibility to your **savings realization** with full details Designed to learn and improve over time, Sievo improves the data quality and offers increasingly relevant insights and recommendations based on users' actions, driving more value at a higher scale across all its products. 0.2% Global CO2 emissions processed annually across Sievo's analytics solutions 10+ years **NPS 71** average duration of customers' implementation score on a